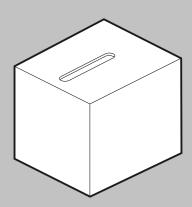
## **Installation Instruction**

# Cubetto

**Surface Mounted Lighting** 



Lamp Not Included

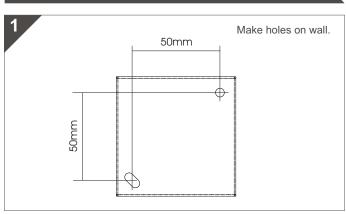
### **CAUTIONS**

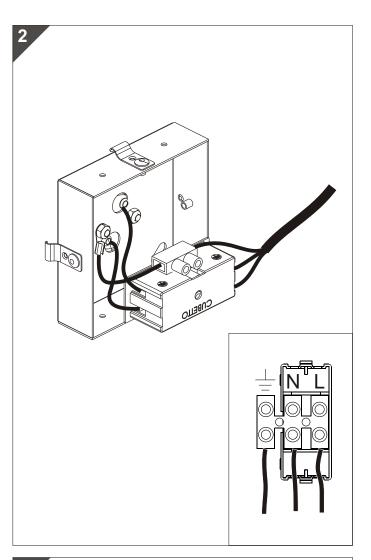
1. Switch-off the power supply before any installation and maintenance operations.

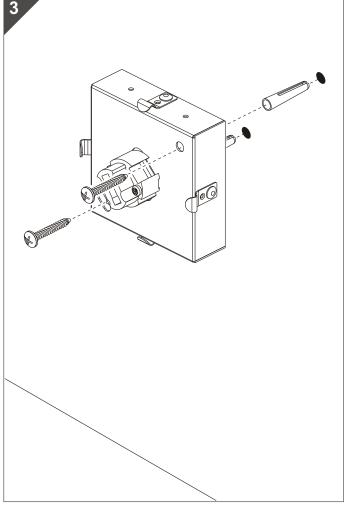


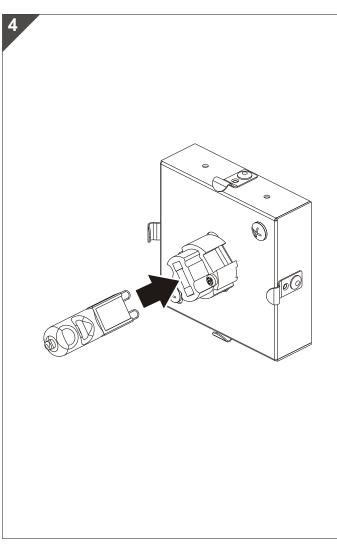
- 2. Installation should be carried out by a suitably qualified person in accordance with good electrical practice and the appropriate national wiring regulations.
- 3. Use this light fixture at the rated voltage and frequency as indicated on the specification table.

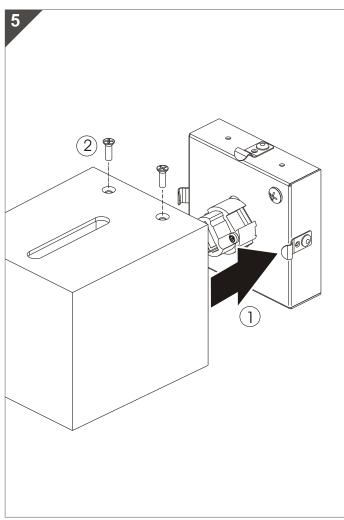
#### INSTALLATION





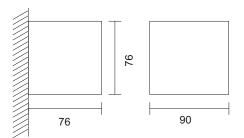






## **MEASUREMENT**

Dimension in mm



## **SPECIFICATION**

|      | Max.<br>Wattage(W) | Volt.(V)<br>/f(Hz) | Lamp  | Remarks                      |
|------|--------------------|--------------------|-------|------------------------------|
| 1030 | 40                 | 230                | G9 🏣  | 2 Slot                       |
| 1031 | 40                 | 230                | G9 🏗  | 4 Slot                       |
| 1032 | 40                 | 230                | G9 🏗  | 1 Slot &<br>1 Glass Diffuser |
| 1033 | 40                 | 230                | G9 🏣> | 1 Glass Diffuser             |
| 1034 | 40                 | 230                | G9 🏗  | 2 Glass Diffuser             |



