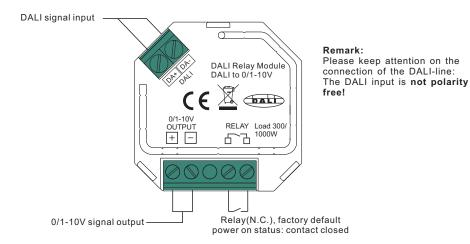
# DALI Relay Module + DALI to 0/1-10V Converter

2701SN.04734

# DALL CE BROHS

#### Important: Read All Instructions Prior to Installation

#### **Function introduction**



#### **Product Data**

	Input			Output, relay			
DALI contro input	DALI Consumption		Switching voltage AC	Switching voltage DC	Current	Type of contact	Current
1	3mA	1	100-240V	Max. 30V	Resistive load: max. 4.3A Capacitive load: max. 1.3A Inductive load: max. 4.3A	1 changeover	<10mA

Compatible Load Types						
Load Symbol	Load Type	Maximum Load				
	<b>Resistive loads</b> Conventional incandescent and halogen light sources	1000W @ 230VAC 500W @ 110VAC				
	Capacitive loads Fluorescent tube lamp (compact / with electronic ballast), electronic transformer, LED	300W @ 230VAC 150W @ 110VAC				
ê ê	Inductive loads Ferromagnetic transformers	1000W @ 230VAC 500W @ 110VAC				

• DALI relay module + DALI to 0/1-10V converter 2 in 1, enable to switch power of the 0/1-10V load through the relay

- DALI bus powered, no extra power supply required
- 1 DALI address can be assigned by DALI master controller
- Control of one standard contactor
- Compact relay module for controlling a standard contactor via DALI
- $\ensuremath{\cdot}$  Loads that do not have a DALI input can therefore be integrated in the DALI circuit
- The loads can be switched on and off via DALI
- Compatible with universal DALI systems and master controllers in the market
- Mini Size, easy to be Installed into a standard wall box
- 5 years warranty
- Waterproof grade: IP20

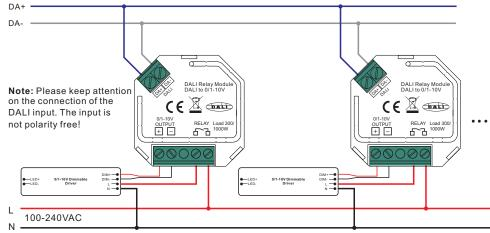
# Safety & Warnings

- DO NOT install with power applied to device.
- DO NOT expose the device to moisture.

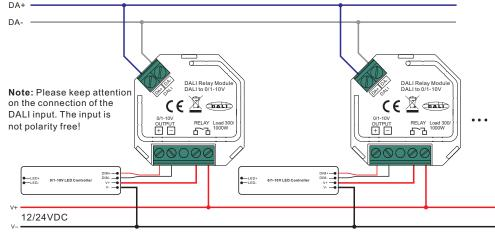
#### Wiring diagram

## (1) Connecting both Relay & 0/1-10V outputs, switching of 100-240VAC powered 0/1-10V load

#### DALI BUS



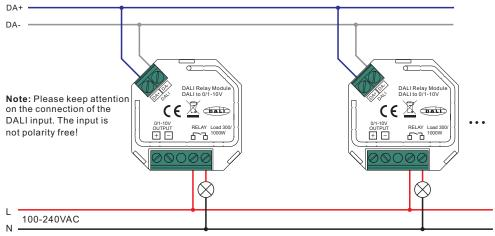
(2) Connecting both Relay & 0/1-10V outputs, switching of 12/24VDC powered 0/1-10V load DALI BUS



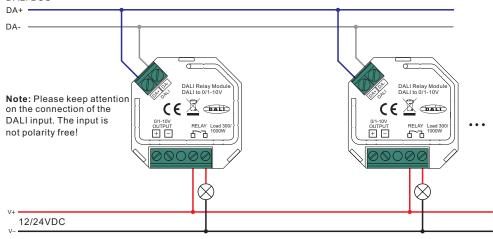
Note: the relay can also be connected to the input of the 12/24VDC PSU to switch 100-240V mains power.

# (3) Connecting only Relay output, switching of 100-240VAC load

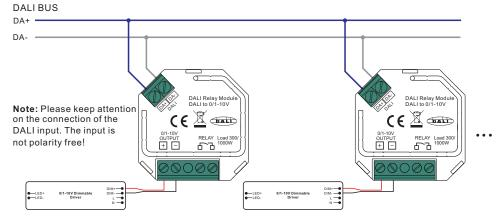
DALI BUS



(4) Connecting only Relay output, switching of 12/24VDC load DALI BUS



(5) Connecting only 0/1-10V signal output



# Operation

#### Setting DALI Address:

1 DALI address can be assigned by DALI Master controller automatically, please refer to user manuals of compatible DALI Masters for specific operations.

## **Product Dimension**

